MISSISSIPPI DATA PROJECT: COUNTY FACT SHEET

Copiah

EDUCATION

by school district


_	•			
(pia	n (alin	ITV
-	Рти		Our	ıcy


Total District Enrollment	2826
Accountability	С
School District Poverty	31.5%
Passed 3rd Grade Reading Assessment	90.3%
Out-of-School Suspension Rate	10.0%
In-School Suspension Rate	13.2%
Total Suspension	18.7%
Kindergarten Ready	481
Chronic Absence (missed ≥ 10% of School Year)	10.9%

Hazlehurst City

nazienursi city			
Total District Enrollment	1616		
Accountability	D		
School District Poverty	38.8%		
Passed 3rd Grade Reading Assessment	78.1%		
Out-of-School Suspension Rate	27.9%		
In-School Suspension Rate	14.0%		
Total Suspension	32.5%		
Kindergarten Ready	479		
Chronic Absence (missed ≥ 10% of School Year)	20.7%		

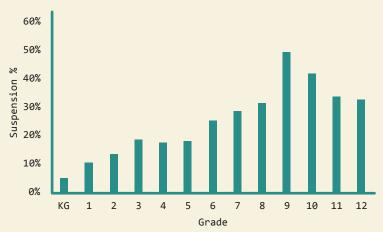
DEMOGRAPHICS



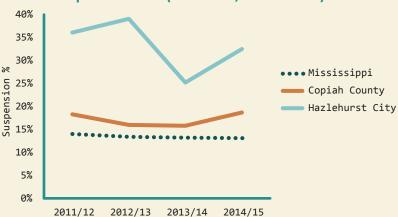


SUSPENSIONS

Suspension Rates (ISS & OSS) by Grade (2014)



Suspension Rate (ISS & OSS; 2011 - 2014)



2014/2015 Data Social Science Research Center Mississippi State University www.msdataproject.com